

Available online at http://bjas.bajas.edu.iq https://doi.org/10.37077/25200860.2020.33.2.14 College of Agriculture, University of Basrah

Basrah Journal of Agricultural Sciences

# ISSN 1814 - 5868Basrah J. Agric. Sci., 33(2): 158-171, 2020E-ISSN: 2520-0860Effects of Light and Fertilizer Amounts on Seedling Growth of<br/>Brachychiton populneus (Schott & Endl.)

Sherzad O. Hamad<sup>1\*</sup>, Narin S. Ali<sup>1</sup> & Shaima A. Karim<sup>1</sup>

<sup>1</sup>Department of Forestry, College of Agricultural Engineering Sciences, Salahaddin University, Erbil, 440002 Erbil, Kurdistan Region, Iraq

\*Corresponding author e-mail: <u>Sherzad.hamad@su.edu.krd</u> Received 10 July 2020; Accepted 23 September 2020; Available online 21 October 2020

**Abstract**: Nutrient application and light intensity are two important abiotic factors that affect the plant growth and development. This study was carried out to determine the effect of different NPK fertilizer amount, viz. 0, 1, 2, 3 and 4 g.pot<sup>-1</sup>, light regimes, viz. 50% full sunlight (inside the lath house) and 100% full sunlight (the open area) and their interactions on the growth, chlorophyll contents and biomass of potted *Brachychiton populneus* seedlings. At the end of the experiment, (after six months) growth parameter including plant height (cm), stem diameter (mm) and leaf numbers, chlorophyll contents and biomass allocation were measured. The results indicate that the greatest stem height increment, stem diameter increment, leaf number increment, stem dry weight and leaf dry weight were obtained from the seedlings grown in the open area. However, the highest chlorophyll content and root dry weight were observed from the seedlings grown inside the lath house. In addition, the seedlings fertilized with 3 and/or 4 g NPK every two months recorded higher growth traits, chlorophyll content and biomass allocation than other amounts of the fertilizer. Thus, the present study suggests that in order to obtain optimum growth of *B. populneus* potted seedlings, it should be grown in the open area and fertilized with 3 or 4 g NPK every two months.

Key words: Brachychiton populneus, NPK Fertilizer, Light intensity, Growth performance, Chlorophyll Content.

#### Introduction

*Brachychiton populneus* (Schott & Endl.) R. Br. is a tree species which belongs to the family of Sterculiaceae and native to Eastern Australia (Eastern Victoria to Townsville). It is a medium sized tree, that grows 15-20 m in height and it is considered as a relatively slow growing tree species (Anderson, 2016). It is commonly known as Kurrajong or a Bottle tree because it can store water in its stem; additionally, it has a very deep root system, which is responsible for its drought hardiness (Anderson, 2016; Karim *et al.*, 2020). The tree is cultivated as ornamental tree in gardens and roadsides. The bark was used as fibre, and the soft spongy wood for making shields. The leaves are also used as an emergency fodder for drought-affected animal stock. The seeds are used as a coffee supplement by roasting and crushing (Anderson, 2016).

Seedling production with a high quality and healthy depend on biotic and abiotic factors. Among abiotic factors, nutrient application and light intensity are two the most important factors that affect the plant growth and physiology (Kozlowski & Pallardy, 1997; Uchida, 2000).

Nitrogen (N), phosphorus (P) and potassium (K) play a very vital role in plant growth and development (Uchida, 2000). Their functions range from being structural units to redox-sensitive agents. Growth and quality of trees are enhanced by the application of fertilizer (Tripathi et al., 2014). Plants grown in containers face a number of limitations, including the lack of growing space, which provide the required nutrients (Dang, 2003). Therefore, nutrient application is commonly used in nurseries to enhance plant vigour and productivity. Furthermore, fertilization can improve seedling growth by either increasing soil resources or by enhancing the ability of seedlings to gather resources. Consequently, plants upsurge their photosynthesis rate, stem diameter, height, and volume (Razaq et al., 2017).

Light is other essential factor influencing directly and indirectly on the plant growth. It contributes directly in seedling growth through governing its physiological characters such as photosynthesis, respiration, stomatal conductance, transpiration, hormone synthesis and chlorophyll creation (Pallardy, 2008). Light could also impact the plant growth indirectly through its influences on air temperature, humidity, soil temperature and soil moisture (Bhatla & Lal, 2018). The light intensity is more significant for growth performance since both high and low quantity of sunlight could cause plant stress and at this situation, the photosynthesis system works unsatisfactorily, thus plant growth will be reduced (Lambers et al., 2008).

Subsequently, there is a global interest in optimizing fertilizer application and light regimes for different species in the nursery to achieve healthy and high quality seedlings (Sherzad *et al.*, 2015; Fu *et al.*, 2017). On the other hand, there is no previous study on the growth performance of *B. populneus* in responses to fertilizer amount, environmental situation and their interaction under the

nursery condition. Therefore, the present study was conducted to determine the effect of different NPK fertilizer amount, light regimes and their interactions on the growth, chlorophyll contents and biomass of potted *B*. *populneus* seedlings.

#### Material & Methods

#### The studied species

Healthy one years old *B. populneus* seedlings were obtained in the local nursery and used in this experiment which was carried out in the Grdarasha field affiliated to the College of Agricultural Engineering Sciences. Salahaddin University, Erbil, Iraq from 4<sup>th</sup> March until 4<sup>th</sup> September 2018 (six months), for this purpose, the seedlings were planted in black polyethylene bags with 30 cm diameter filled with 5 kg of loamy soil, the *B. populneus* seedlings were distributed in two different light regimes with adding NPK different amounts of fertilizer. Moreover, plant height, stem diameter and leaf number of the species at the beginning of the study were  $36.8 \pm 1.3$  cm,  $3.9 \pm 0.16$  mm and  $13.5 \pm 0.78$  respectively.

#### Experimental design

The experiment was laid in a Factorial Completely Randomized Design (CRD) with two factors. The first factor was NPK fertilizer (20% N: 20% P: 20% K) with five amounts which were 0 (F0), 1 (F1), 2 (F2), 3 (F3), 4 (F4) g.pot<sup>-1</sup> every two months (The fertilizer amounts were added three times during the experiment, in the early March, May and July). The second factor was two light regimes i.e. inside the lath house (L1), where light intensity is 50%, and the open area (L2) where light intensity is 100%, each treatment with one seedling that replicates four times, in which there were altogether 40 experimental units.

#### The studied parameters

At the beginning of the experiment, plant height (cm), stem diameter (mm) and leaf numbers of the seedlings were recorded. At the end of the study (September) the mentioned parameters were re-measured to find out plant height increment (cm), stem diameter increment (mm), leaves number increment.seedling<sup>-1</sup> as indicator of seedling growth. In addition, the biomass parameters viz. the stem dry weight (g), leaves dry weight (g) and root dry weight were measured after separating the seedling into their components and dried in a furnace at 80°C until the constant weight obtained (Sherzad *et al.*, 2017).

Photosynthetic pigments were calculated by pigments extracted in 95% Ethanol and Spectrophotometric determination absorbance taken at 664 nm and 649 nm. Chlorophyll-a and Chlorophyll-b were calculated using the following formulas as described by Sumanta *et al.* (2014).

Chlorophyll\_a = 13.36 A664 - 5.19 A649 Chlorophyll\_b = 27.43 A649 - 8.12 A664

#### Data Analysis

Data of studied parameters were analysed using two-way analysis of variance (ANOVA); Duncan test was used to separate means that were significant at 5% by using SPSS version 20.

#### **Results & Discussion**

Table (1) shows that the light intensities and the amounts of NPK fertilizer had a significant effect on the stem height increment, stem diameter increment and leaf number increment of *B. populneus* seedlings. However, the interaction effect of both factors had not observed on the mentioned growth parameters except for the stem height

increment. Moreover, table (2) illustrates that the seedlings grown in the open area were recorded significantly higher value of the stem height increment, stem diameter increment and leaf number increment (17.9 cm, 5.97 mm and 37.5 respectively) compared with those grown under the lath house condition (14.75 cm, 3.61 mm and 15.65 respectively). It means that environmental factors especially light intensity has played major role in enhancing growth of B. populneus seedlings as the seedlings planted under the full sunlight (the open area) had better growth than the seedlings planted under the partial shade (the lath house). This result confirmed that this species is considered as light demanding species (Elliot, 2003: Llamas, 2003).

In addition, the increments of the stem height, stem diameter and leaf number of the seedlings fertilized with 3 g NPK.Pot<sup>-1</sup> every two months were greater than those treated with other fertilizer amounts. The result highlighted the superiority of the fertilized seedlings with adequate amount over unfertilized and poorly fertilized ones in terms of growth properties. This study confirmed that the application of an adequate fertilizer amounts is essential to improve growth performance of potted seedlings (Dang, 2003). The same results were reported by other researchers on different potted tree seedlings. For instance, Sherzad et al. (2015) reported that application of 2 g NPK.pot<sup>-1</sup>. month<sup>-1</sup> significantly increased the height increment, leaf number increment of Shorea seedlings materialis compared with unfertilized seedlings. Han et al. (2016) that fertilization treatments investigated significantly increased plant height and root collar diameter of yellow poplar (Liriodendron tulipifera L.). AbdelKader et al. (2016) showed that among NPK fertilizer

treatments (0, 1.5, 3.0 and 4.5 g. plant<sup>-1</sup>), the medium fertilizer amount 3 g.pot<sup>-1</sup> was optimum for growth of *Magnolia grandiflora* L. Razaq *et al.* (2017) showed that both N and P application significantly affected plant height and root collar diameter of *Acer mono*  and the maximum values of these two parameters were obtained when 10 g N and 8 g P were used together. So, the application of macronutrient increases yield, growth, and quality of trees (Tripathi *et al.*, 2014).

## Table (1): Analysis of variance for the effect of different light intensities, NPK fertilizer amounts and their interactions on, stem height increment, stem diameter increment and leaf number increment of *B. populneus* seedlings.

	P- value				
Source of Variation	DF	Stem height	Stem diameter	Leaf number	
		increment	increment	increment	
Light Intensity (L)	1	0.001	0.000	0.000	
NPK Fertilizer (F)	4	0.000	0.000	0.003	
L * F	4	0.008	0.177	0.410	

Significant occurs when P- value is  $\leq 0.05$ . DF = degree of freedom.

### Table (2): Effect of different light intensities and NPK fertilizer amounts on stem height increment, stem diameter increment and leaf number increment of *B*. populneus seedlings.

Factors	Mean of stem height increment	Mean of stem diameter	Mean of leaf number increment
	(cm)	increment (mm)	
Light Intensity			
Lath house (50% of the sunlight)	14.75 b	3.61b	15.65 b
Open area (100% of the sunlight)	17.9 a	5.97 a	37.5 a
	NPK Fertilizer (g)	)	
0	9.88 c	3.28 b	18.75 c
1	15.50 b	3.90 b	23.50 bc
2	16.50 b	5.32 a	27.63 ab
3	20.25 a	5.76 a	31.63 a
4	19.50 a	5.70 a	31.38 a

Means with the same letter in a column for each factor are not significantly different by Duncan at  $p \le 0.05$ .

Fig. (1) exposed that the combination of both light intensity and NPK fertilizer had a significant effect only on stem height increment of the species, where the highest mean value of this growth character was obtained from the seedlings grown in the lath

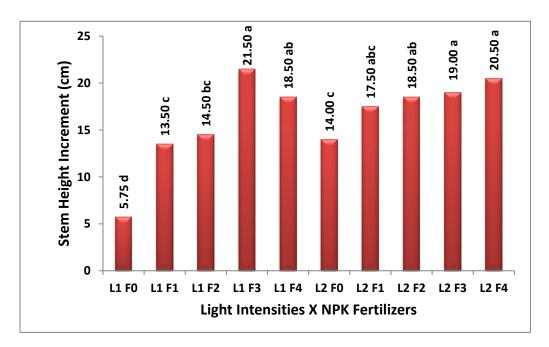


Fig. (1): Interaction effect of the light intensities (the lath house (L1) and the open area (L2)) and NPK fertilizers (0 (F0), 1 (F1), 2 (F2), 3 (F3), 4 (F4) g.pot<sup>-1</sup>) on stem height increment value of *B. populneus*.

house condition and fertilized with 3 g NPK.pot<sup>-1</sup> (L1F3) followed by L2F4, L2F3, L2F2 and L1F4, while the lowest mean value was found in the seedlings grown in the lath house and unfertilized (L1F0). This result revealed that even though *B. populneus* is considered as light demanding tree species, it can grow well under the shade when sufficient amount of nutrients is available. The previous studies reported the same results about shade tolerant tree species as they displayed that shade tolerant species are able to survive and grow agreeably under the full sunlight during establishment stages if the seedlings are supported by a suitable amount of nutrients (Nussbaum et al., 1995; Amrhein et al., 2012; Tripathi & Raghubanshi, 2014). Thus, existent of a suitable amount of nutrients may be a compensation for inadequate sunlight for growing and survival tree seedlings. The analysis of variance for the effect of different light intensities, NPK fertilizer and their interactions displayed that

both studied factors and their combinations had a high significant effect on, Chlorophyll-a (Chl.a), and Chlorophyll-b (Chl.b) of B. populneus seedlings (Table 3). Furthermore, the results in table (4) demonstrated that the seedlings under the lath house had significantly higher Chlorophyll-a (Chl.a: 1.86 mg g<sup>-1</sup> F.W), and Chlorophyll-b (Chl.b: 0.69 mg.g<sup>-1</sup> F.W) compared with those under the full sunlight (Chl.a:1.38 mg. g<sup>-1</sup> F.W. Chl.b: 0.56 mg. g<sup>-1</sup> F.W). It means that the chlorophyll content (Chl.a and Chl.b) of the seedlings under the shade was higher than those under the full sunlight. The same result for different tree species was informed by many investigators (Lambers et al., 2008; Mitamura et al., 2008; Kenzo et al., 2011; Perrin & Mitchell, 2013; Sherzad et al., 2015). Extra chlorophyll content in the leaf of seedlings developed under the shade is a physiological mechanism to adapt with low light intensity. This phenomenon contributes to the light-capturing efficiency at low light condition (Kenzo *et al.*, 2011).

Table (4) also revealed that the amount of these two pigments increased statistically with increasing fertilizer NPK, where the highest value of the pigments (Chl.a: 2.05 mg g<sup>-1</sup> F.W, Chl.b: 0.80 mg g<sup>-1</sup> F.W) were recorded from the seedlings treated by 4 g NPK.pot<sup>-1</sup> and the lowest value of the pigments (Chl.a: 1.36 mg.g<sup>-1</sup> F.W, Chl.b: 0.52 mg.g<sup>-1</sup> F.W) were noted from unfertilized seedlings. This result displays that usage of NPK fertilizer particularly nitrogen element directly leads to

rising chlorophyll content of the plants because nitrogen is one of the main elements to make chlorophyll molecular (Pallardy, 2008). This result is in agreement with those achieved by Hokmalipour & Darbandi (2011), as they found that nitrogen application significantly increased chlorophyll content. Razaq *et al.* (2017) also showed that both N and P application significantly affected chlorophyll content of *Acer mono* and the maximum values of chlorophyll content, was obtained when 10 g N and 8 g P were used together.

Table (3): Analysis of variance for the effect of different light intensities, NPKfertilizer amounts and their interactions on, Chlorophyll-a, and Chlorophyll-b of B.populneus.

Source of variation	DF –	P- Value	
Source of variation	DI <sup>,</sup> -	Chlorophyll- a	Chlorophyll- b
Light intensity (L)	1	0.000	0.000
NPK Fertilizer (F)	4	0.000	0.000
L * F	4	0.000	0.000

Significant occurs when P- value is  $\leq 0.05$ . DF = degree of freedom.

Table (4): Effect of different light intensities and NPK fertilizer amounts on
Chlorophyll-a, and Chlorophyll-b of B. populneus seedlings

Factors	Chlorophyll-a (mg g <sup>-1</sup> F.W)	Chlorophyll-b (mg g <sup>-1</sup> F.W)
Light intensity		
Lath house (50% of the sunlight)	1.86 a	0.69 a
Open area (100% of the sunlight)	1.38 b	0.56 b
NPK Fertilizer (g)		
0	1.36 e	0.52 e
1	1.39 d	0.56 d
2	1.48 c	0.57 c
3	1.81 b	0.66 b
4	2.05 a	0.80 a

Means with the same letter in a column for each factor are not significantly different by Duncan at  $p \le 0.05$ .

The interaction effect of the light intensity and NPK fertilizer on the chlorophyll content in the leaves of *B. populneus* showed that the maximum mean value of chlorophyll-a and chlorophyll-b were significantly achieved from the seedlings grown in the lath house and received 4 g NPK.pot<sup>-1</sup> (L1F4). However, the minimum mean value of both chlorophyll

contents were statistically observed from those present in the open area and no treated with the fertilizer (L2F0) (Figs. 2 and 3). Moreover, these two figures (2 and 3) explained that the chlorophyll-a and chlorophyll-b in leaves of *B. populneus* were increased by increasing NPK fertilizer and reducing light intensity. Results of chlorophyll content in the present study concur with that addressed by Sherzad *et al.* (2015) as they investigated that the increased shade ratio and applied NPK fertilizer play

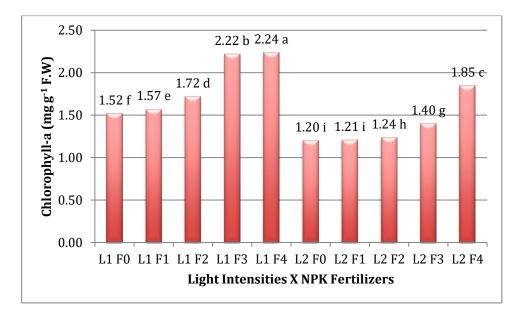


Fig. (2): Interaction effect of the light intensities (the lath house (L1) and the open area (L2)) and NPK fertilizers (0 (F0), 1 (F1), 2 (F2), 3 (F3), 4 (F4) g.pot<sup>-1</sup>) on chlorophyll-a of *B. populneus* seedlings.

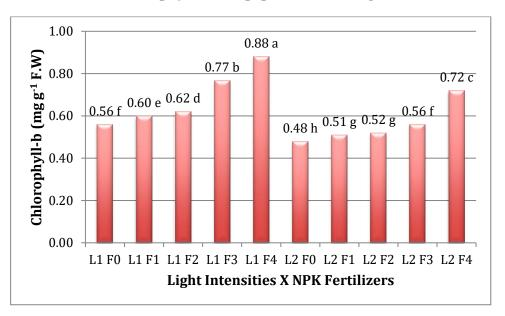


Fig. (3): Interaction effect of the light intensities (the lath house (L1) and the open area (L2)) and NPK fertilizers (0 (F0), 1 (F1), 2 (F2), 3 (F3), 4 (F4) g.pot<sup>-1</sup>) on chlorophyll-b of *B. populneus* seedlings.

a major role in rising chlorophyll content of *S. materialis* seedlings.

Table (5) illustrates that the stem, leaf and root dry weight were significantly influenced by different light intensities, fertilizer amounts and their interactions. In addition, table (6) demonstrates that both the stem dry weight and leaf dry weight of the seedlings grown in the open area condition were statistically higher than those grown under the shade (the lath house) condition. However, root dry weight of the seedlings grown under the shade (the lath house) condition was significantly higher than those grown in the open area condition. These outcomes confirmed the results that discovered by Paz (2003), as investigated that light-demanding species allocate more biomass to the stem and less to the roots when the species planted in the open area. In addition, Minotta & Pinzauti (1996) demonstrated that stem dry weight, leaf dry weight, root dry weight and total plant dry weight of Fagus sylvatica seedlings were significantly increased by the increasing of light intensity.

Perrin & Mitchell (2013) demonstrated that plant biomass of Taxus baccata saplings was significantly influenced by different light intensities (3, 7, 27 and 100 % relative light intensity), where an increase of light played a significant role on the stimulation of total dry weight and root to shoot ratio of the studied species. Giertych et al. (2015) explored that masses of leaves, stems, total roots, coarse roots, and fine roots in light-demanding (Sorbus aucuparia and Betula pendula), intermediate (Carpinus betulus and Quercus robur), and shade- tolerant (Acer platanoides and Fagus sylvatica) trees seedlings were values under the greater full-sunlight conditions than under the shade conditions. Elliott & White (1994) demonstrated that

seedlings of *Pinus resinosa* grown in high light had four to five times more biomass than those in the low light condition.

Furthermore, table (6) also elucidates that NPK fertilizer plays an important role in increasing plant biomass of *B. populneus* seedlings where the greatest masses of stem (84.15 g) and leaf (21.40 g) were obtained at 4g NPK.pot<sup>-1</sup> and the highest root dry weight (149.93 g) was obtained at 3g NPK.pot<sup>-1</sup>. Conversely, the lowest weight of the three biomass parameters was observed in the seedlings that did not treated by fertilizer NPK. Our results concur with the previous literatures. For instance, Elliott & White (1994) reported that nitrogen supply had a significant effect on biomass components of Pinus resinosa seedlings. Upadhyaya & Marak (2014) showed that NPK application especially 1 g.seedling<sup>-1</sup> was significantly stimulated growth biomass and of Tamarindus indica seedlings compared to control. Han et al. (2016) investigated that fertilization treatments significantly increased stem dry weight and leaves dry weight of yellow poplar (Liriodendron tulipifera L.), compared to the control.

Figs. (4) and (5) represent combination effect of the light intensity and NPK fertilizer on the stem dry weight and leaf dry weight of *B. populneus* seedlings, where the highest mean value of the mentioned characters were significantly achieved from the seedlings grown in the open area and received 4 g NPK.pot<sup>-1</sup> (L2F4). On the other hand, the lowest mean value of the stem dry weight was statistically achieved from those grown in the lath house and unfertilized (L1F0); the lowest mean value of the leaf dry weight was attained from unfertilized seedlings in both the lath house (L1F0) and the open area (L2F0).

Table (5): Analysis of variance for the effect of different light intensities, NPK fertilizer amounts and their interactions on, stem dry weight, leaf dry weight, and root dry weight of *B. populneus* seedlings.

Source of Variation	DF -	P- Value		
	DI <sup>,</sup>	Stem dry weight	Leaf dry weight	Root dry weight
Light intensity (L)	1	0.000	0.000	0.000
NPK Fertilizer (F)	4	0.000	0.000	0.000
L * F	4	0.000	0.000	0.000

Significant occurs when P- value is  $\leq 0.05$ . DF = degree of freedom.

### Table (6): Effect of different light intensities and NPK fertilizer amounts on means of stem dry weight, leaf dry weight, and root dry weight of *B. populneus* seedlings.

Factors	Stem dry weight (g)	Leaf dry weight (g)	Root dry weight (g)
Light Intensity			
Lath house (50% of the sunlight)	39.61 b	12.52 b	100.86 a
Open area (100% of the sunlight)	68.91 a	17.75 a	87.54 b
NPK Fertilizer (g)			
0	19.66 e	4.79 d	61.93 e
1	45.02 d	11.56 c	72.19 d
2	50.56 c	16.74 b	78.11 c
3	71.89 b	21.15 a	149.93 a
4	84.15 a	21.40 a	108.83 b

Means with the same letter in a column for each factor are not significantly different by Duncan at  $p \le 0.05$ .

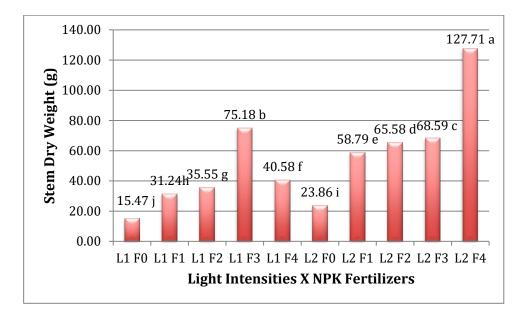


Fig. (4): Interaction effect of the light intensities (the lath house (L1) and the open area (L2)) and NPK fertilizers [0 (F0), 1 (F1), 2 (F2), 3 (F3), 4 (F4) g.pot<sup>-1</sup>] on stem dry weight of *B. populneus* seedlings.

30.00 25.03 a 25.00 22.89 b 21.44 c Leaf Dry Weight (g) 19.41 d 20.00 17.78 e 14.71 f 15.00 12.04 g 10.00 8.41 h 4.93 i 4.66 i 5.00 0.00 L1 F0 L1 F1 L1 F2 L1 F3 L1 F4 L2 F0 L2 F1 L2 F2 L2 F3 L2 F4 **Light Intensities X NPK Fertilizers** 

Hamad et al./ Basrah J. Agric. Sci., 33(2): 158-171, 2020

Fig. (5): Interaction effect of the light intensities (the lath house (L1) and the open area (L2)) and NPK fertilizers [0 (F0), 1 (F1), 2 (F2), 3 (F3), 4 (F4)] g.pot<sup>-1</sup> on leaf dry weight of *B. populneus* seedlings.

Furthermore, fig. (6) indicate that root dry weight of the species in both environment conditions was increased with increased fertilizer until 3 g NPK.pot<sup>-1</sup>. Moreover, the highest mean value of the root dry weight were obtained from the seedlings grown under both the lath house condition and the open area and fertilized with 3 g NPK.pot<sup>-1</sup> and the open area condition with 3 g NPK.pot<sup>-1</sup> (L1F3 and L2F3), while the lowest mean value were obtained from control treatment in the open area condition (L2F0). The above results of plant biomass indicated that a suitable amount of nutrients is the most important factor to promote biomass of B. populneus seedlings under both light intensities. The result also revealed that an adequate of light intensity is a significant factor in determining biomass response to fertilizer addition. Our findings concur with the previous literatures. For example, Fetcher et al. (1996) reported that early successional and pioneer tree species grown under high light condition responded well to the N and P application compared with shade-tolerant and non-pioneer species. Brown et al. (1999) stated that fertilizer application under an adequate of light condition stimulated growth of Shorea johorensis and Drvobalanops lanceolata. Lawrence (2001) exhibited that relative growth rate of Persea romosa (shadetolerant species) and Macaranga gigantea (light demanding species) enhanced with the addition of both N and P under 18% relative light intensity. Portsmuth & Niinemets (2007) revealed that relative growth rate of some tree species (Acer platanoides, Betula pendula, B. pubescence, Populus tremula and Quercus robur) in temperate forest was dramatically enhanced with increasing light intensity and nutrient application.

150.67 a 160.00 149.20 a 140.00 124.23b Root Dry Weight (g) 120.00 93.43 c 100.00 78.69 e<sup>84.64</sup> d 65.70 g 80.00 66.07g 60.00 40.00 20.00 0.00 L1 F0 L1 F1 L1 F2 L1 F3 L1 F4 L2 F0 L2 F1 L2 F2 L2 F3 L2 F4 **Light Intensities X NPK Fertilizers** 

Hamad et al./ Basrah J. Agric. Sci., 33(2): 158-171, 2020

Fig. (6): Interaction effect of the light intensities (the lath house (L1) and the open area (L2)) and NPK fertilizers [0 (F0), 1 (F1), 2 (F2), 3 (F3), 4 (F4)] g.pot<sup>-1</sup> on root dry weight of *B. populneus* seedlings.

#### Conclusion

Results of the current investigation concluded that the optimum fertilizer amount and light intensity to enhance growth and development of B. populneus potted seedlings are 3 or 4 g NPK.pot<sup>-1</sup> every two months and the open area (100% of the sunlight). Furthermore, Chlorophyll-a chlorophyll-b and were increased by increased NPK fertilizer amounts while they were declined by increased light intensity. The best value of the stem and leaf dry weight were achieved in the open area and 4 g NPK fertilizer. However, the highest value of root dry weight was attained under the lath house (50% of the sunlight) and 3 g NPK fertilizer. Our results will help nursery man to produce healthy and a high quality of B. populneus seedlings to meet plantation programme.

#### Acknowledgements

We would like to express our deepest gratitude to Department of Forestry, College of Agriculture Engineering Sciences, Salahaddin University, Erbil for their supporting. We also extend our thanks to all staffs in Grdarasha field, which belongs to the mentioned College, for their helping and facilities during the practical part.

#### **Conflicts of interest**

The authors declare that they have no conflict of interests.

#### References

- AbdelKader, H., El-Boraie, E., Hamza, A., & Badawya, M. (2016). Effect of mineral fertilization with some growth regulators on growth of *Magnolia grandiflora* L. seedling. I. Effect on vegetative growth. *Journal of Plant Production*, 7, 401–407. https://doi.org/10.21608/JPP.2016.45379
- Amrhein, N., Apel, K., Baginsky, S., Buchmann, N., Geisler, M., Keller, F., Körner, C., Martinoia, E., Merbold, L., Müller, C., Paschke, M., & Schmid, B. (2012). *Plant Response to Stress*. Zurich- Basel Plant Science Center, 156pp. https://doi.org/10.3929/ethz-a-009779047
- Anderson, E. (2016). Plants of Central Queensland: Identification and Uses of Native and Introduced Species. CSIRO Publishing, 576pp. https://doi.org/10.1071/9781486302260

- Bhatla, S. C., & Lal, M. A. (2018). Plant physiology, development and metabolism. Singapore. Springer. 1237 pp. https://doi.org/10.1007/978-981-13-2023-1
- Brown, N., Press, M., & Bebber, D. (1999). Growth and survivorship of dipterocarp seedlings: differences in shade persistence create a special case of dispersal limitation. *Philosophical Transactions of the Royal Society of London. Series B: Biological Sciences*, 354, 1847–1855. https://doi.org/10.1098/rstb.1999.0526
- Dang, T. T. (2003). Effects of some nursery practices on the growth of Endospermum chinese benth seedlings. Unpublished, M. Sc. (Forestry) Thesis. Universiti Putra Malaysia, Serdang. 112pp. http://psasir.upm.edu.my/id/eprint/10146/1/FH\_200 3\_12\_A.pdf
- Elliot, W. R. (2003). Australian plants for Mediterranean climate gardens. Rosenberg. 142 pp. https://www.amazon.com/Australian-Plants-Mediterranean-Climate-Gardens/dp/1877058181
- Elliott, K. J., & White, A. S. (1994). Effects of light, nitrogen, and phosphorus on red pine seedling growth and nutrient use efficiency. *Forest Science*, 40, 47–58. https://academic.oup.com/forestscience/articleabstr act/40/1/47/4627161?redirectedFrom=fulltext
- Fetcher, N., Haines, B. L., Cordero, R. a, Lodge, D. J., Walker, L. R., Fernandez, D. S., & Lawrence, W. T. (1996). Responses of tropical plants to nutrients and light on a landslide in Puerto Rico. *The Journal* of *Ecology*, 84, 331-341. https://www.jstor.org/stable/2261196?seq=1
- Fu, Y., Oliet, J. A., Li, G., & Wang, J. (2017). Effect of controlled release fertilizer type and rate on mineral nutrients, non-structural carbohydrates, and field performance of Chinese pine container-grown seedlings. *Silva Fennica*, *51*, 1–13. https://doi.org/10.14214/sf.1607
- Giertych, M. J., Karolewski, P., & Oleksyn, J. (2015).
  Carbon allocation in seedlings of deciduous tree species depends on their shade tolerance. *Acta Physiologiae Plantarum*, 37, 216. https://doi.org/10.1007/s11738-015-1965-x
- Han, S. H., An, J. Y., Hwang, J., Kim, S. Bin, & Park,B. B. (2016). The effects of organic manure and chemical fertilizer on the growth and nutrient concentrations of yellow poplar (*Liriodendron*)

*tulipifera* Lin.) in a nursery system. *Forest Science* and *Technology*, *12*, 137–143. https://doi.org/10.1080/21580103.2015.1135827

Hokmalipour, S., & Darbandi, M. H. (2011). Effects of nitrogen fertilizer on chlorophyll content and other leaf indicate in three cultivars of Maize (*Zea mays* L.). World Applied Sciences Journal, 15, 1780– 1785.

http://www.idosi.org/wasj/wasj15(12)11/19.pdf

- Karim, S. A., Qadir, S. A., & Sabr, H. A. (2020). Study some of morphological and physiological traits of Kurrajong *Brachychiton populneus* (Schott & Endl.) seedlings planted under water stress conditions. *Basrah Journal of Agricultural Sciences*, 33, 213–220. https://doi.org/10.37077/25200860.2020.33.1.16
- Kenzo, T., Yoneda, R., Matsumoto, Y., Azani, A. M., & Majid, M. N. (2011). Growth and photosynthetic response of four Malaysian indigenous tree species under different light conditions. *Journal of Tropical Forest* Science, 23, 271–281. https://www.jstor.org/stable/23616971?seq=1
- Kozlowski, T. T., & Pallardy, S. G. (1997). *Physiology* of Woody Plants (Second Edition). Elsevier, 411pp. https://doi.org/10.1016/B978-0-12-424162-6.X5017-0
- Lambers, H., Chapin, F. S., & Pons, T. L. (2008). *Plant Physiological Ecology* (Second Edition). Springer. Verlag, New York. 605pp. https://doi.org/10.1007/978-0-387-78341-3
- Lawrence, D. (2001). Nitrogen and phosphorus enhance growth and luxury consumption of four secondary forest tree species in Borneo. *Journal of Tropical Ecology*, *17*(6), 859–869. https://www.jstor.org/stable/3068619?seq=1
- Llamas, K. A. (2003). *Tropical Flowering Plants: A Guide to Identification and Cultivation (illustrate)*. Timber Press, 423pp. https://books.google.iq/books/about/Tropical\_Flow ering\_Plants.html?id=WxW4Scq6kU8C&redir\_esc =y
- Minotta, G., & Pinzauti, S. (1996). Effects of light and soil fertility on growth, leaf chlorophyll content and nutrient use efficiency of beech (*Fagus sylvatica* L.) seedlings. *Forest Ecology and Management*, 86, 61–71. https://doi.org/10.1016/S0378-1127(96)03796-6

Mitamura, M., Yamamura, Y., & Nakano, T. (2008).

Large-scale canopy opening causes decreased photosynthesis in the saplings of shade-tolerant conifer, *Abies veitchii*. *Tree Physiology*, 29, 137–145. https://doi.org/10.1093/treephys/tpn014

- Nussbaum, R., Anderson, J., & Spencer, T. (1995). Factors limiting the growth of indigenous tree seedlings planted on degraded rainforest soils in Sabah, Malaysia. *Forest Ecology and Management*,74, 149–159. https://doi.org/10.1016/0378-1127(94)03496-J
- Pallardy, S. G. (2008). *Physiology of Woody Plants*. (Third Edition). Academic Press. 464 pp. https://www.elsevier.com/books/physiology-ofwoody-plants/pallardy/978-0-12-088765-1
- Paz, H. (2003). Root/Shoot allocation and root architecture in seedlings: Variation among forest sites, microhabitats, and ecological groups1. *Biotropica*, 35, 318–332. https://doi.org/10.1111/j.1744-7429.2003.tb00586.x
- Perrin, P. M., & Mitchell, F. J. G. (2013). Effects of shade on growth, biomass allocation and leaf morphology in European yew (*Taxus baccata* L.). *European Journal of Forest Research*, 132, 211– 218. https://doi.org/10.1007/s10342-012-0668-8
- Portsmuth, A., & Niinemets, Ü. (2007). Structural and physiological plasticity in response to light and nutrients in five temperate deciduous woody species of contrasting shade tolerance. *Functional Ecology*, 21, 61–77. https://doi.org/10.1111/j.1365-2435.2006.01208.x
- Razaq, M., Zhang, P., & Shen H.-L., Salahuddin (2017). Influence of nitrogen and phosphorous on the growth and root morphology of *Acer mono*. *PLOS ONE*, *12*, e0171321. https://doi.org/10.1371/journal.pone.0171321
- Sherzad, O. H., Mohd Zaki, H., Hazandy, A. H., & Mohamad Azani, A. (2017). Effect of different shade periods on *Neobalanocarpus heimii* seedlings biomass and leaf morphology. *Journal of Tropical Forest* Science, 29, 457–464. https://www.jstor.org/stable/44371425?seq=1

- Sherzad, O. H., Mohd Zaki, H., Hazandy, A. H., Mohamad Azani, A., & Noordin, W. D. (2015). Growth and physiological responses of *Shorea materialis* Ridl. seedlings to various light regimes and fertilizer levels under nursery condition. *The Malaysian Forester*, 78, 133–150. http://malaysianforester.my/admin/content/MF78\_p 13.pdf
- Sumanta, N., Haque, C. I., Nishika, J., & Suprakash, R. (2014). Spectrophotometric analysis of chlorophylls and carotenoids from commonly grown fern species by using various extracting solvents. *Research Journal of Chemical Sciences*, *4*, 2231–2606. http://www.isca.in/rjcs/Archives/v4/i9/12.ISCA-RJCS-2014-146.php
- Tripathi, S. N., & Raghubanshi, A. S. (2014). Seedling growth of five tropical dry forest tree species in relation to light and nitrogen gradients. *Journal of Plant Ecology*, 7, 250–263. https://doi.org/10.1093/jpe/rtt026
- Tripathi, D. K., Singh, V. P., Chauhan, D. K., Prasad,
  S. M., & Dubey, N. K. (2014). Role of Macronutrients in Plant Growth and Acclimation: Recent Advances and Future Prospective. 197-216.
  In Ahmad, P., Wani, M. R., Azooz, M. M., & Tran,
  L. S. P. (Eds.). Improvement of Crops in the Era of Climatic Changes (Vol. 2). Springer, New York. 368pp. https://doi.org/10.1007/978-1-4614-8824-8
- Uchida, R. S. (2000). Essential Nutrients for Plant Growth: Nutrient Functions and Deficiency Symptoms. 31-55. In Silva, J. A. & Uchida, R. S. (Eds.), Plant Nutrient Management in Hawaii's Soils, Approaches for Tropical and Subtropical Agriculture. University of Hawaii, Manoa, 158pp. http://hdl.handle.net/10125/1908
- Upadhyaya, K., & Marak, R. T. (2014). Effect of fertilizer (NPK) on growth behavior and biomass production of *Parkia timoriania* D.C. Merr. and *Tamarindus indica* L. seedlings. *Indian Forester*, 140, 1137–1141. http://indianforester.co.in/index.php/indianforester/i ssue/view/4565

#### تأثير الإضاءة وكمية الأسمدة على نمو شتلات & Schott (Schott على الإضاءة وكمية الأسمدة على الم

Endl.)

شيرزاد عمر حمد<sup>1</sup> و نارين سيامند علي<sup>1</sup> و شيماء عبدالخالق كريم<sup>1</sup>

أقسم الغابات، كلية علوم الهندسة الزراعية، جامعة صلاح الدين-اربيل، اقليم كوردستان، العراق

**المستخلص**: يعد استخدام السماد و شدة الاضاءة عاملين غير حيويين مهمين يؤثران على نمو النبات وتطوره. أجريت هذه الدراسة لتحديد تأثير كميات مختلفة من السماد (NPK) ، بمعنى. 0 ، 1 ، 2 ، 3 و 4 غم. وعاء<sup>-1</sup>، وشدة الإضاءة المختلفة وهما و 50% شدة الاضاءة داخل ظلة الخشبية و 100% شدة الاضاءة في بيئة المفتوحة و تداخلاتهما على النمو ومحتويات الكلوروفيل والكتلة الحيوية لشتلات Brachychiton populneus. في نهاية التجربة، تم قياس صفات النمو ومحتويات الكلوروفيل والكتلة الحيوية لشتلات Brachychiton populneus. في نهاية التجربة، تم قياس صفات النمو ومحتويات الكلوروفيل والوزن الجاف لأجزاء مختلفة من الشتلات المدروسة. أوضحت النتائج أن أكبر زيادة في ارتفاع الساق، وزيادة قطر الساق، وزيادة عدد الورقة، والوزن الجاف للساق، والوزن الجاف الورقة تم الحصول عليها من الشتلات المزروعة في البيئة المفتوحة. ومع ذلك، تمت ملاحظة أعلى محتوى من الكلوروفيل والوزن الجاف للجذور من الشتلات المزروعة داخل الظلة الخشبية. بالإضافة إلى ذلك ، سجلت أعلى وهكذا، تشير الدوم والمحتوى الكلوروفيل والوزن الجاف معتوجة. ومع ذلك، تمت ملاحظة أعلى محتوى من وهكذا، تشير الدراسة الحذور من الشتلات المزروعة داخل الظلة الخشبية. بالإضافة إلى ذلك ، سجلت أعلى وهكذا، تشير الدراسة الحالية إلى أنه من أجل الحصول على النمو الأمثل لشتلات المعتوى من الصفات النمو، والوزن الجاف وهكذا، تشير الدراسة الحالية إلى أنه من أجل الحصول على النمو الأمثل لشتلات المعتوى المنوية في المنطقة المفتوحة وتسميدهن بـ 3 أو 4 غم NPK كل شهرين.

الكلمات المفتاحية: Brachychiton populneus، سماد NPK ، شدة الأضاءة، الصفات النمو، المحتوى الكلوروفيل.